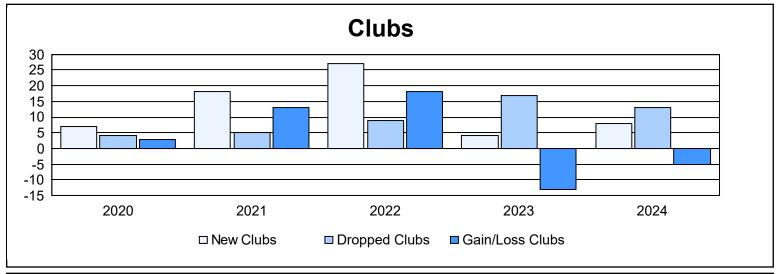
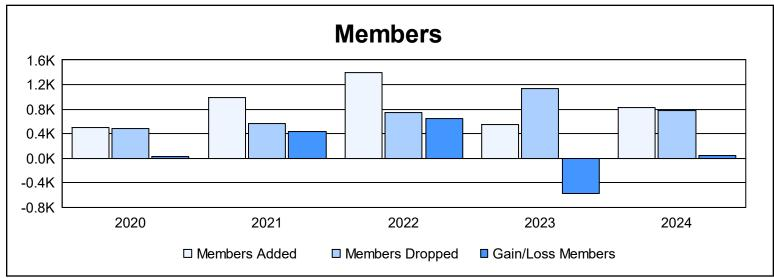
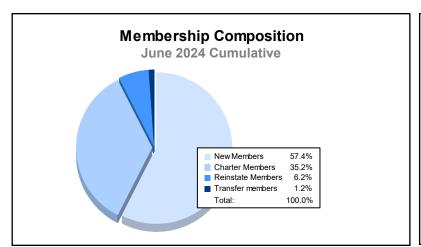
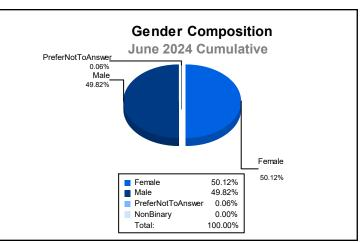
District 301A2 As of June 2024 Cumulative

Year	New Clubs	Dropped Clubs	Gain/ Loss Clubs	New Members	Charter Members	Reinstate Members	Transfer Members	Total Member Added	Total Members Dropped	Gain/ Loss Members
2019-2020	7	4	3	324	166	15	0	505	476	29
2020-2021	18	5	13	543	433	12	2	990	559	431
2021-2022	27	9	18	567	779	43	14	1,403	749	654
2022-2023	4	17	-13	396	126	29	6	557	1,133	-576
2023-2024	8	13	-5	475	291	51	10	827	783	44
Average	13	10	3	461	359	30	6	856	740	116









MBR0065 Page 2 of 2 9/11/2024 1:35:53PM